

### JAY BEE LAMINATIONS LIMITED



INVESTOR PRESENTATION

OCTOBER 2024



### DISCLAIMER



This Investor Presentation has been prepared by Jay Bee Laminations Ltd (JAYBEE) and does not constitute a prospectus or placement memorandum or an offer to acquire any securities. This presentation or any other documentation or information (or any part thereof) delivered or supplied should not be deemed to constitute an offer. No representation or warranty, express or implied is made as to, and no reliance should be placed on, the fairness, accuracy, completeness or correctness of such information or opinions contained herein. The information contained in this presentation is only current as of its date. Certain statements made in this presentation may not be based on historical information or facts and may be "forward looking statements", including those relating to the general business plans and strategy of JAYBEE its future financial condition and growth prospects, future developments in its industry and its competitive and regulatory environment, and statements which contain words or phrases such as 'will', 'expected to', 'horizons of growth', 'strong growth prospects', etc., or similar expressions or variations of such expressions. These forward-looking statements involve a number of risks, uncertainties and other factors that could cause actual results, opportunities and growth potential to differ materially from those suggested by the forward-looking statements. Further, no representation or warranty expressed or implied is made nor is any responsibility of any kind accepted with respect to the completeness or accuracy of any information. Also, no representation or warranty, express or implied, is made that such information remains unchanged in any respect as of any date or dates after those stated herein with respect to matters concerning any statement made in this Investor Presentation. JAYBEE may alter, modify or otherwise change in any manner the content of this presentation, without obligation to notify any person of such revision or changes. This presentation cannot be copied and disseminated in any manner. No person is authorized to give any information or to make any representation not contained in and not consistent with this presentation and, if given or made, such information or representation must not be relied upon as having been authorized by or on behalf of JAYBEE. This presentation is strictly confidential. The earlier versions of this presentation, were in draft form, and should not be circulated or referred to by any person

### **TABLE OF CONTENTS**



1) ABOUT US

2) WAY FORWARD

3) PERFORMANCE HIGHLIGHTS

4) ANNUAL FINANCIALS

5) INDUSTRY OVERVIEW

6) ANNEXURES



### **ABOUT US**

# **ABOUT US**



Exported to 10+ Countries

1,17,090 sq. ft. (Total Area)

#### Established in 1988 as a manufacturer of CRGO Silicon Steel Cores for the Power & Distribution Transformer Industry of India ٠

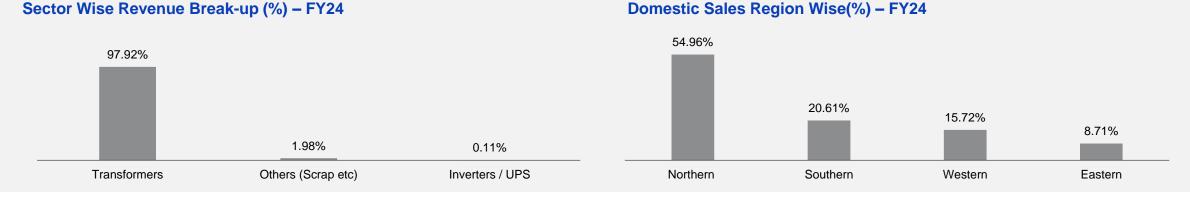
- Currently having manufacturing units located in Noida & Greater Noida in Uttar Pradesh
- Current installed capacity of ~11,700 MTPA with Additional capacity of ~6,300 MTPA being added at the existing Greater Noida Plant by H2FY25 ٠

35+ Years

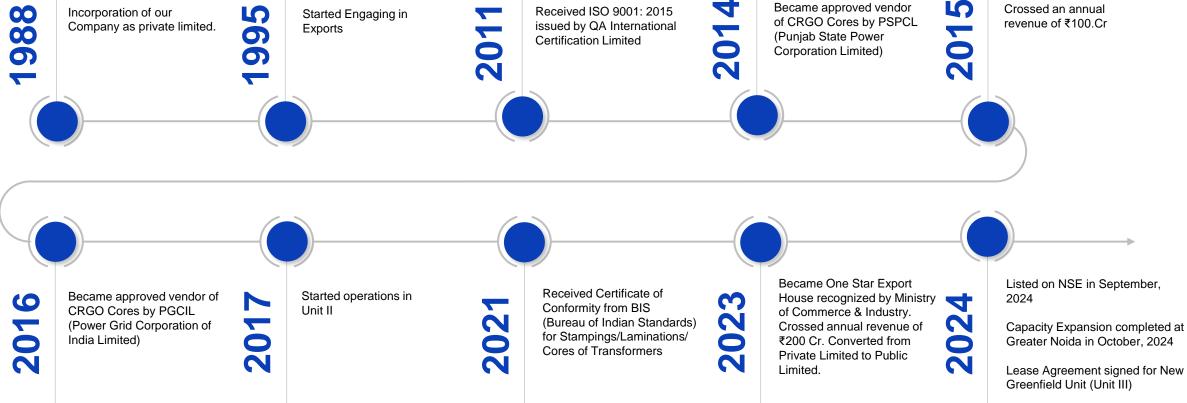
of Experience

Domestic Sales Region Wise(%) – FY24

- Products manufactured includes Cut Laminations, Slit Coils & Assembled Cores having end use in transformer industry ٠
- Having in-house laboratory for raw material and finished goods sample testing and in-house tooling division for blade sharpening.
- Currently caters to transformers upto 220 KV with a plan to tap new market segment of Power transformers including for 400 kV and 765 kV class by H2FY25 •



### Incorporation of our S



# **OUR JOURNEY**



### **BOARD OF DIRECTORS**



Aged 62 years, is the Promoter, Chairman & Whole Time Director of our Company. In his previous stint he was associated with transformer manufacturing Distribution Partnership Firm as a Partner in Jaybee Industries, Bathinda, Partner in Jaybee Industries Panchkula. Currently he is associated as a Director and majority shareholder of HMTD Engineering Private Limited, Mumbai and also been associated with our company as Director since incorporation. He has 35 years of experience in our own company and 12 years of experience as director in HMTD Engineering Private Limited, 17 years of experience as a partner in Jaybee Industries, Bhatinda, and 20 years of experience as partner in Jaybee Industries, Panchkula. He oversees the strategic growth initiatives, expansion plans and finance of the Company. Due to his rich & vast experience in the Transformer Industry, he also holds personal goodwill amongst reputed Customers and overseas Sales and Marketing

#### Mr. Munish Aggarwal

Promoter, Chairman & Whole Time Director



Aged 35 years, is the Promoter and Managing Director of our Company. He holds degree of Master of Science in Engineering Management Systems from Columbia University, New York City. He also completed Business Management (summer program) from Cornell University, Ithaca, New York. In his previous stint he was associated with HMTD Engineering Private Limited, Mumbai for short term project. Currently he has been associated as a trustee in Parkshala NGO, Noida and also been associated with our company as Director since 2012 and continues his association till date. He has over total 11 years of experience in our company and 6 months of experience in HMTD for short term project and 6 years' experience as a trustee in Parkshala. Being technically sound in both Engineering and Management, He oversees overall Business Operations of our company and is responsible for Product Quality, Operational Efficiencies, Business Development and Strategy Execution which includes purchase, production, logistics and sales strategies for our Products

Mr. Mudit Aggarwal

Promoter &

Managing Director



Aged 59 years, is the Promoter and Executive Director of our Company. She holds Post-Graduate Diploma degree in Dress Designing from Punjab University. She was associated with our company as a Director since 1993 to 2019 and then again was appointed as a Director in 2023 and still in association as a Director. She has more than 26 years of experience in the field of Human Resources and Administration of our company.

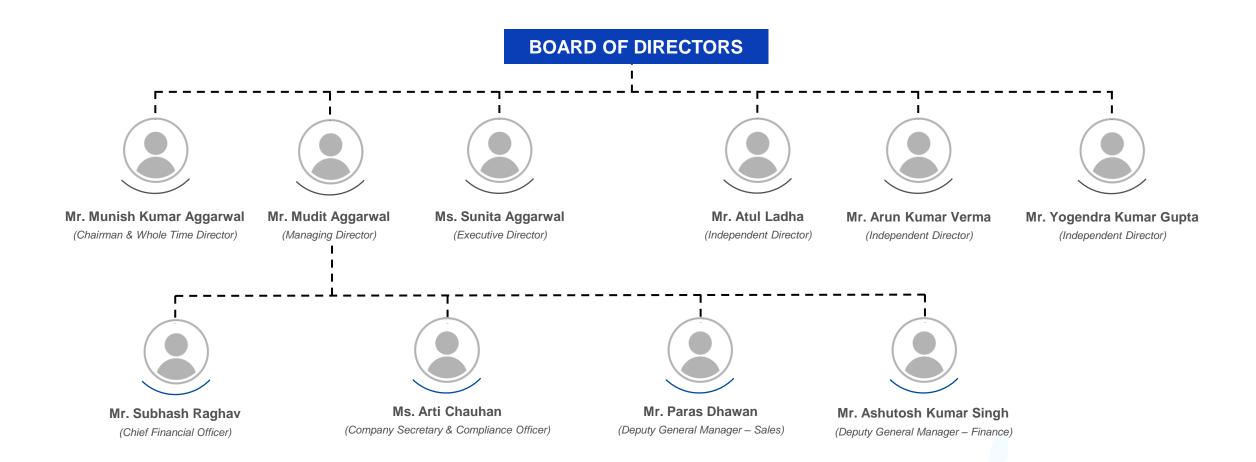
#### Ms. Sunita Aggarwal

Promoter & Executive Director



### **ORGANIZATIONAL STRUCTURE**

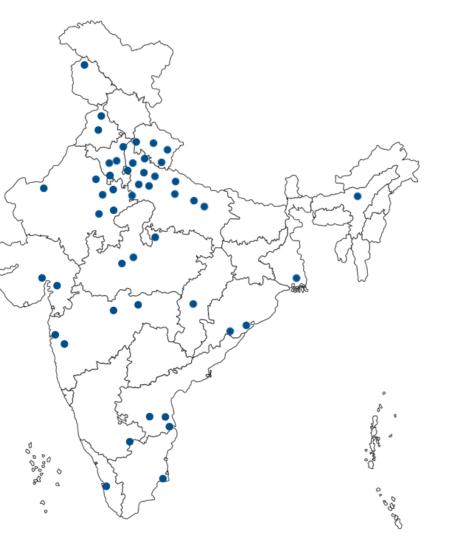




# **OUR PRESENCE**

Srinagar Jammu Jalandhar Chandigarh Roorkee Haridwar Meerut Muzzafarnagar Delhi Gurgaon Ghaziabad Noida Nagpur Agra Jodhpur Alwar Unnao Bhiwadi Rampur Bareilly Gwalior Jaipur









### **MANUFACTURING FACILITIES**





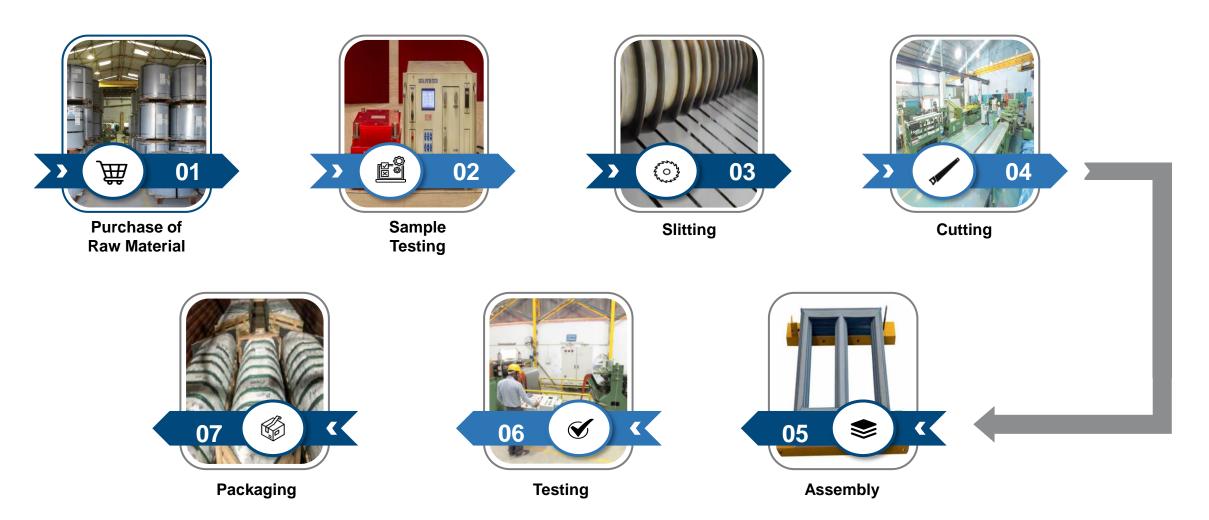


### In-House Facilities

- Laboratory for raw material & finished goods testing
- Tooling division for blade sharpening
- Stamping

### **MANUFACTURING PROCESS**









Approved / Recognized For Supply To End Users:



### **Top 5 customers : 42% of Total Revenue**

### CLIENTELE




# **PRODUCT DETAILS**





#### **Cut Laminations**

Cut laminations are a crucial component in the production of transformers and other electrical equipment. Our expertise in manufacturing cut laminations sets us apart as a trusted supplier in the industry. At Jay Bee Laminations Limited, we specialize in producing precision-cut laminations that meet the highest quality standards.




#### **Slit Coils**


Slit coils are essential components used in various industries, and Jay Bee Laminations Limited is your trusted source for precision-manufactured slit coils. With a strong reputation for quality and innovation, we are a leading manufacturer of slit coils designed to meet your specific requirements.



#### **Assembled Core**

Assembled cores are a critical component in the production of transformers, ensuring efficient energy conversion. At Jay Bee Laminations Limited, we take pride in being a leading manufacturer of assembled cores, known for our unwavering commitment to quality and precision.



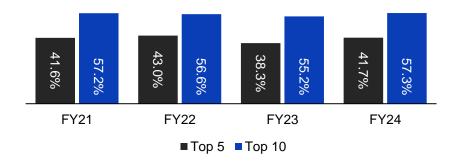


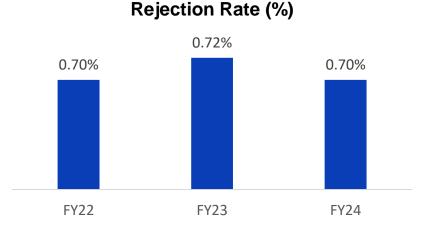


# **KEY COMPETITIVE STRENGTHS**

- Well Established Brand with formidable reach in the Market
- Experienced Promoters and Management Team
- High Level of Expertise in manufacturing, handling and processing CRGO electrical steel cores due to their sensitivity to physical stresses and jerks, which is vital for ensuring the safety and quality of transformers.
- Long Standing Relationship Long standing relationships with customers with approvals in place
- Low Rejection Rates of below 1% achieved a remarkably low rejection rate of cores among the customers
- Power Grid approval upto 220KVA
- Approval for 400KV class transformer at Greater Noida in process

Revenue Breakup Customer Wise (%)









### WAY FORWARD

### WAY FORWARD



#### **Targeting new market segments**

- Aiming to tap new market segments of Power transformers including for 400 kV and 765 kV class.
- Given the scarcity of consistent suppliers in these higher voltage class of transformers, this strategic expansion presents a substantial opportunity to escalate production volume

#### **Increase Share of Value Added Products**

• With the enhanced capacity, higher value-added products would be added in the product portfolio increasing their share in overall revenue.

#### **Increase Share of Exports in Total Revenue**

- · Expand sales to International Markets including US and Europe
- · Increasing sales network overseas including Africa and Asia

#### Lab Equipment Installation

- Install the lab equipment received from Germany by H2FY25
- Get NABL Accreditation which will lead to reduce dependency on third party testing thereby reducing supply lead time

#### **New Greenfield facility**

- Entered into a lease agreement for a property located at Noida, Gautam Buddha Nagar, admeasuring ~3,662.97 sq. mtrs.
- This will be used to establish a new manufacturing facility, referred to as Unit-III, to support future expansion, growth, and new projects
- This expansion is necessitated as our existing manufacturing units are expected to reach close to full capacity utilization in FY26
- The new manufacturing facility at Unit-III is projected to commence commercial operations in H2FY2026



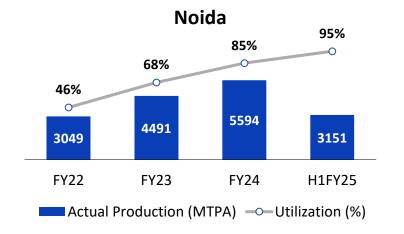
#### **Targeting 30% Volume CAGR for the next 3 years**



### **PERFORMANCE HIGHLIGHTS**

## **CAPACITY AND UTILIZATION**





Particulars	FY22	FY23	FY24	H1FY25
Installed Capacity (MTPA) (Annualised)	6,600	6,600	6,600	6,600

### **Current CAPEX**

~12 Cr Capex done in H1FY25 at Greater Noida facility Will lead to Capacity increase by 6,300 MTPA in H2FY25

Will enable **entry into 400 & 765 KV** class transformers leading to margin expansion

93%

2366

H1FY25

H1FY25

5,100

6.300

11,400

**FY24** 

4,750

**Greater Noida** 

61%

2917

FY23

FY22

4,650

56%

 $\cap$ 

2642

FY22

Particulars

(Annualised) Addition in

Total capacity

of 5,100 TPA)

post expansion

Installed Capacity (MTPA)

H2FY25

80%

3795

FY24

**FY23** 

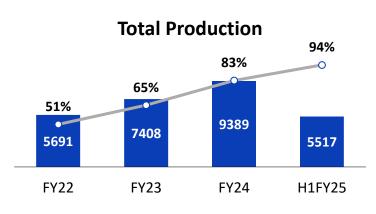
4,750

Actual Production (MTPA) ——Utilization (%)

Note" capacity utilization of 93% considered on pre-

expansion half yearly capacity (i.e. on annualized capacity

Presently very **few players** in this new segment



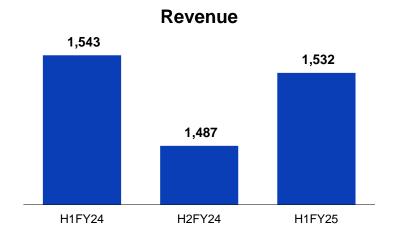
Actual Production (MTPA) — Utilization (%)

Particulars	FY22	FY23	FY24	H1FY25
Total Capacity (MTPA) (Annualised)	11,250	11,350	11,350	11,700
Addition in H2FY25				6,300
Total capacity post completion of expansion				18,000

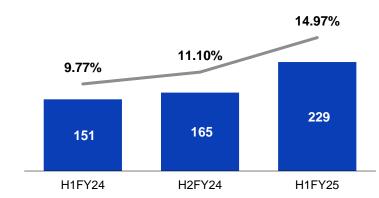
## H1FY25 KEY HIGHLIGHTS

(₹ in Mn)

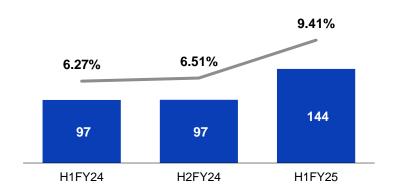




#### **EBITDA & EBITDA Margin**



#### **PAT & PAT Margin**



REVENUE -0.71% YoY +3% HoH EBITDA +52.10% YoY +38.94% HoH EBITDA Margin +520 bps YoY +387 bps HoH PROFIT AFTER TAX +49.02% YoY +48.82% HoH PAT Margin +314 bps YoY +289 bps HoH

#### Investor Presentation – Jay Bee Laminations Limited

## HALF YEAR INCOME STATEMENT



Particulars (Rs. in Mn)	H1FY25	H2FY24	H1FY24	YoY(%)	HoH(%)	FY24	FY23	YoY(%)
Net Sales	1,531.72	1,486.50	1,542.63	-0.71%	3.04%	3,029.13	2,466.92	22.79%
Expenditure								
Cost of materials consumed	1,213.96	1,237.98	1,326.11	-8.46%	-1.94%	2,564.09	2,057.75	24.61%
Purchase of stock in trade								
Change in inventories	(35.32)	(29.85)	(34.33)	2.90%	18.35%	(64.17)	14.46	-543.77%
Employee benefit expenses	62.12	54.29	58.18	6.78%	14.43%	112.47	77.78	44.60%
Other expenses	61.61	59.00	41.88	47.12%	4.41%	100.88	79.90	26.26%
Total Expenditure	1,302.37	1,321.43	1,391.84	-6.43%	-1.44%	2,713.27	2,229.89	21.68%
EBITDA	229.35	165.07	150.79	<b>52.10%</b>	38.94%	315.86	237.03	33.26%
EBITDA Margin (%)	14.97	11.10	9.77	519.87 bps	386.85 bps	10.43	9.61	81.90 bps
Other Income	4.20	4.11	1.72	144.99%	2.24%	5.83	7.96	-26.78%
Depreciation	6.05	6.98	5.79	4.42%	-13.42%	12.78	9.52	34.19%
EBIT	227.51	162.20	146.71	<b>55.07%</b>	40.26%	308.91	235.47	31.19%
EBIT Margin (%)	14.85	10.91	9.51	534.26 bps	394.14 bps	10.20	9.55	65.29 bps
Interest	33.68	32.62	26.93	-32.81%	3.25%	59.55	50.13	18.79%
РВТ	193.8	129.58	119.79	61.81%	49.58%	249.36	185.34	34.54%
Тах	49.71	32.74	23.1	-10.73%	51.83%	55.81	55.68	0.24%
PAT	144.12	96.84	96.71	<b>49.02%</b>	48.82%	193.55	129.66	49.28%
PAT Margin (%)	9.41	6.51	6.27	313.95 bps	289.43 bps	6.39	5.26	113.37 bps
EPS	6.99	5.38	5.37	30.08%	29.91%	10.75	7.20	49.28%

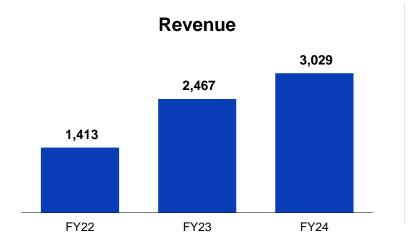


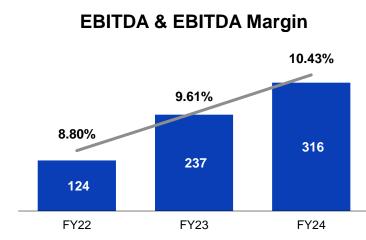
### **ANNUAL FINANCIALS**

### **KEY ANNUAL HIGHLIGHTS**

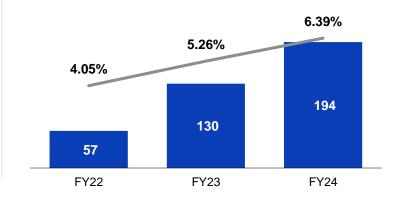
(₹ in Mn)

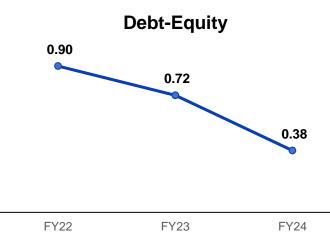


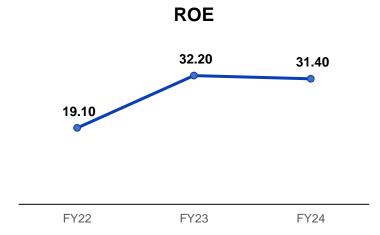


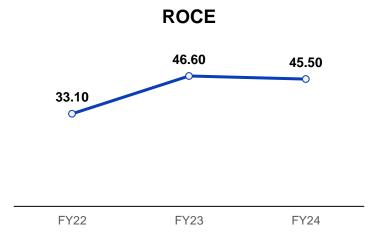


#### **PAT & PAT Margin**









## **ANNUAL INCOME STATEMENT**



Particulars (Rs. in Mn)	FY22	FY23	FY24
Net Sales	1,412.51	2,466.92	3,029.13
Expenditure			
Cost of materials consumed	1,130.64	2,057.75	2,564.09
Purchase of stock in trade			
Change in inventories	-0.54	14.46	-64.17
Employee benefit expenses	61.00	77.78	112.47
Other expenses	97.16	79.90	100.88
Total Expenditure	1,288.26	2,229.89	2,713.27
EBITDA	124.25	237.03	315.86
EBITDA Margin (%)	8.80%	9.61%	10.43%
Other Income	4.23	7.96	5.83
Depreciation	10.60	9.52	12.78
EBIT	117.87	235.48	308.91
EBIT Margin (%)	8.34%	9.55%	10.20%
Interest	42.01	50.13	59.55
PBT (Before Exceptional Items)	75.86	185.35	249.36
Exceptional Item	-1.39	-	-
PBT (After Exceptional Items)	74.47	185.35	249.36
Тах	17.31	55.68	55.81
PAT	57.16	129.67	193.55
PAT Margin (%)	4.05%	5.26%	6.39%
EPS	3.18	7.20	10.75

**46%** REVENUE CAGR FY22 to FY24

**45%** EBITDA CAGR FY22 to FY24

**84%** PAT CAGR FY22 to FY24

### **ANNUAL BALANCE SHEET**



Liabilities (Rs. in Mn)	FY22	FY23	FY24
Share Capital	30.00	30.00	179.98
Reserves & Surplus	268.62	406.05	449.62
Total Equity	298.62	436.05	629.60
Long Term Borrowings	48.89	69.45	40.30
Deferred Tax Liabilities	-	-	-
Long Term Provision	8.87	-	9.70
Non-Current Liabilities	57.75	69.45	50.01
Short Term Borrowings	220.42	244.88	201.31
Trade Payables	353.68	313.10	398.13
Other Current Liabilities	18.96	15.60	19.30
Short Term Provisions	2.04	54.10	71.04
Current Liabilities	595.10	627.68	689.78
Total Equity & Liabilities	951.47	1,133.17	1,369.38

Assets (Rs. in Mn)	FY22	FY23	FY24
Fixed Asset	52.44	55.70	54.82
Work In Progress	-	-	25.48
Intangible asset under development	-	-	0.86
Non-Current Investment	36.98	36.98	36.98
Deferred Tax Asset (Net)	6.87	4.24	8.98
Long Term Loans and Advances	-	-	14.32
Other Non-Current Assets	1.06	1.31	10.99
Non-Current Assets	97.35	98.23	152.42
Inventories	486.70	344.65	442.81
Trade Receivables	274.44	519.80	541.97
Cash & Cash Equivalents	47.18	82.31	57.18
Short Term Loans and Advances	22.22	18.18	71.00
Other Current Assets	23.60	70.00	104.00
Current Assets	854.13	1,034.94	1,216.96
Total Assets	951.47	1,133.17	1,369.38

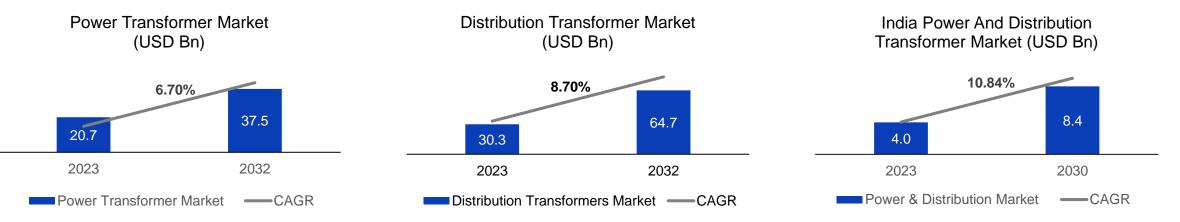


### **INDUSTRY OVERVIEW**

### **INDUSTRY OVERVIEW**



- Power Transformer Market was valued at USD 20.7 bn in 2023 and is projected to grow at a CAGR of 6.7% from 2024 to 2032, owing to the increasing demand for electricity along with rapid urbanization and industrialization, particularly in emerging economies.
- Government initiatives and regulatory policies aimed at reducing carbon emissions and improving energy efficiency further bolster the market growth, as they encourage the deployment of high-efficiency transformers.
- Distribution Transformer Market size was assessed at USD 30.3 bn in 2023 and will grow at a CAGR of 8.7% between 2024 and 2032 due to the increasing urbanization and industrialization are expanding the demand for electricity distribution networks, necessitating the deployment of more distribution transformers.
- · Emerging economies are investing heavily in infrastructure development, contributing significantly to market expansion.
- India Power and Distribution Transformer Market size was valued at around USD 3.97 billion in 2023 and is projected to reach around USD 8.41 billion by 2030. The market is estimated to grow at a CAGR of around 10.84% during the forecast period, i.e., 2024-30.
- The market growth is attributed to the soaring development in the nation's installed power capacity, which has been in line with the burgeoning urbanization, and the government's initiative to achieve 100% access to electricity across the country.



Source:- https://www.gminsights.com/industry-analysis/power-transformer-market-report, https://www.gminsights.com/industry-analysis/distribution-transformer-market, https://www.marknteladvisors.com/research-library/india-power-distribution-transformer-market, https://www.gminsights.com/industry-analysis/distribution-transformer-market, https://www.marknteladvisors.com/research-library/india-power-distribution-transformer-market, https://www.marknteladvisors.com/research-library/india-power-distribution-transformer-market



### **ANNEXURES**

## CERTIFICATIONS





### **Inspection and Testing**

- Quality is an online & continuous activity integrating people, communication, process controls, designing, engineering, production & inspection departments
- · Usage of sophisticated equipment's in inspection
- · Testing technology calibrated to world standards

### **Quality Flow**

- Quality flows from our people through our processes to our product
- Precision machines ensuring speedy & high quality of products

### THANK YOU....!!!

#### **Jay Bee Laminations Limited**

A 18,19 & 21, Phase - II, Dadri Road, Distt. Gautam Budh Nagar, Uttar Pradesh, Noida, India – 201305 +91 - 0120-4307940/41/42/43/44

### KAPT**I**FY<sup>®</sup> Consulting

Strategy & Investor Relations | Consulting (M): +91-845 288 6099 | <u>contact@kaptify.in</u> www.kaptify.in